HealthCatalyst

Insight into the 2024 ICD-10-CM Updates

Mikki Fazzio, RHIT, CCS, Charge Integrity Specialist

© Health Catalyst. Confidential and Proprietary

Disclaimer Statement

This presentation was current at the time it was published or provided via the web and is designed to provide accurate and authoritative information regarding the subject matter covered. The information provided is only intended to be a general overview with the understanding that neither the presenter nor the event sponsor is engaged in rendering specific coding advice. It is not intended to take the place of either the written policies or regulations. We encourage participants to review the specific regulations and other interpretive materials, as necessary.

All CPT[®] codes are trademarked by the American Medical Association (AMA) and all revenue codes are copyrighted by the American Hospital Association (AHA).

W HealthCatalyst

© Health Catalyst. Confidential and Proprietary

Agenda

- MCC/CC Changes
- ICD-10-CM Chapter-Specific Code Additions, Deletions, and Revisions
- ICD-10-CM Guideline Changes
- MS-DRG Updates

🥢 HealthCatalyst

 $\ensuremath{\mathbb{C}}$ Health Catalyst. Confidential and Proprietary.


CM Code Changes Summary

For FY 2024 Overall Changes to CM:

- 395 new codes
- 13 revisions
- 25 deletions

Total CM codes from 73,674 to 74,044

- 429 new POA exempt codes added, 8 POA exempt codes deleted
- MCC/CC Changes:
 - 18 new MCCs
 - 3 deleted MCCs
 - 79 new CCs
 - 8 deleted CCs



MCC/CC Changes



© Health Catalyst. Confidential and Proprietary

MCC and CC Changes Additions to MCC List

	TABLE 61.1 - ADDITIONS TO THE MCC LIST
Diagnosis Code	Description
A41.54	Sepsis due to Acinetobacter baumannii
D57.04	Hb-SS disease with dactylitis
D57.214	Sickle-cell/Hb-C disease with dactylitis
D57.414	Sickle-cell thalassemia, unspecified, with dactylitis
D57.434	Sickle-cell thalassemia beta zero with dactylitis
D57.454	Sickle-cell thalassemia beta plus with dactylitis
D57.814	Other sickle-cell disorders with dactylitis
I21.B	Myocardial infarction with coronary microvascular dysfunction
J15.61	Pneumonia due to Acinetobacter baumannii
J15.69	Pneumonia due to other Gram-negative bacteria
K35.210	Acute appendicitis with generalized peritonitis, without perforation, with abscess
K35.211	Acute appendicitis with generalized peritonitis, with perforation and abscess
K35.219	Acute appendicitis with generalized peritonitis, with abscess, unspecified as to perforation
K68.2	Retroperitoneal fibrosis
K68.3	Retroperitoneal hematoma
O90.41	Hepatorenal syndrome following labor and delivery
O90.49	Other postpartum acute kidney failure
R40.2A	Nontraumatic coma due to underlying condition

MCC and CC Changes Deletions to MCC List




TABLE 61.2 - DELETIONS TO THE MCC LIST

Diagnosis Code Description

- J15.6 Pneumonia due to other Gram-negative bacteria
- K35.21 Acute appendicitis with generalized peritonitis, with abscess
- O90.4 Postpartum acute kidney failure

MCC and CC Changes Additions to CC List

Diagnosis Code	Description
N02.B2	Recurrent and persistent immunoglobulin A nephropathy with focal and segmental glomerular lesion
N02.B3	Recurrent and persistent immunoglobulin A nephropathy with diffuse membranoproliferative glomerulonephritis
N02.B4	Recurrent and persistent immunoglobulin A nephropathy with diffuse membranous glomerulonephritis
N02.B5	Recurrent and persistent immunoglobulin A nephropathy with diffuse mesangial proliferative glomerulonephritis
N02.B6	Recurrent and persistent immunoglobulin A nephropathy with diffuse mesangiocapillary glomerulonephritis
N02.B9	Other recurrent and persistent immunoglobulin A nephropathy
N04.20	Nephrotic syndrome with diffuse membranous glomerulonephritis, unspecified
N04.21	Primary membranous nephropathy with nephrotic syndrome
N04.22	Seconday membranous nephropathy with nephrotic syndrome
N04.29	Other nephrotic syndrome with diffuse membranous glomerulonephritis
N06.20	Isolated proteinuria with diffuse membranous glomerulonephritis, unspecified
N06.21	Primary membranous nephropathy with isolated proteinuria
N06.22	Seconday membranous nephropathy with isolated proteinuria
N06.29	Other isolated proteinuria with diffuse membranous glomerulonephritis
O26.641	Intrahepatic cholestasis of pregnancy, first trimester
O26.642	Intrahepatic cholestasis of pregnancy, second trimester
O26.643	Intrahepatic cholestasis of pregnancy, third trimester
Q44.70	Other congenital malformation of liver, unspecified
Q44.71	Alagille syndrome
Q44.79	Other congenital malformations of liver
Q87.83	Bardet-Biedl syndrome
Q87.84	Laurence-Moon syndrome
Q87.85	MED13L syndrome
Q93.52	Phelan-McDermid syndrome
Z16.13	Resistance to carbapenem
Z59.00	Homelessness unspecified
Z59.01	Sheltered homelessness
Z59.02	Unsheltered homelessness

HealthCatalyst

© Health Catalyst. Confidential and Proprietary.

MCC and CC Changes Deletions to CC List

TABLE 6J.2 - DELETIONS TO THE C	сс цэт	

Diagnosis Code Description		
E79.8	Other disorders of purine and pyrimidine metabolism	
G37.8	Other specified demyelinating diseases of central nervous system	
124.8	Other forms of acute ischemic heart disease	
147.1	Supraventricular tachycardia	
K35.20	Acute appendicitis with generalized peritonitis, without abscess	
N04.2	Nephrotic syndrome with diffuse membranous glomerulonephritis	
N06.2	Isolated proteinuria with diffuse membranous glomerulonephritis	
Q44.7	Other congenital malformations of liver	

ICD-10-CM Chapter Specific Code Additions, Deletions, and Revisions



© Health Catalyst. Confidential and Proprietary


Chapter 1: Certain Infectious and Parasitic Diseases

Additions

A41.54 Sepsis due to Acinetobacter baumannii MCC

B96.83 Acinetobacter baumannii as the cause of diseases classified elsewhere





ICD-10-CM Code Additions, Deletions, and Revisions Chapter 2: Neoplasms

Additions

F

- D13.91 Familial adenomatous polyposis
- D13.99 Benign neoplasm of ill-defined sites within the digestive system

[Deletion: D13.9 Benign neoplasm of ill-defined sites within the digestive system]

- D48.110 Desmoid tumor of head and neck
- D48.111 Desmoid tumor of chest wall
- D48.112 Desmoid tumor, intrathoracic
- D48.113 Desmoid tumor of abdominal wall
- D48.114 Desmoid tumor, intraabdominal

Chapter 2: Neoplasms

Additions

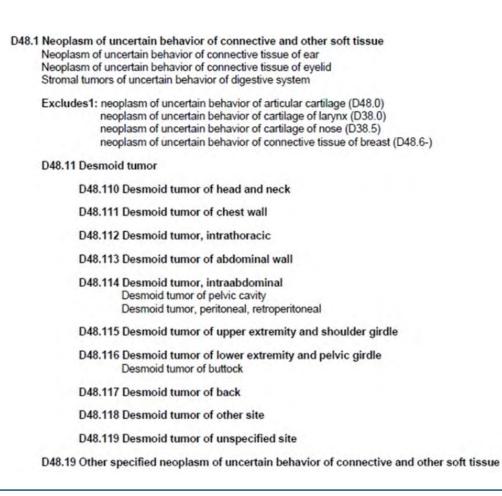
=

- D48.115 Desmoid tumor of upper extremity and shoulder girdle
- D48.116 Desmoid tumor of lower extremity and pelvic girdle
- D48.117 Desmoid tumor of back
- D48.118 Desmoid tumor of other site
- D48.119 Desmoid tumor of unspecified site
- D48.19 Other specified neoplasm of uncertain behavior of connective and other soft tissue

[Deletion: D48.1, Neoplasm of uncertain behavior of connective and other soft tissue]



ICD-10-CM Code Additions, Deletions, and Revisions Chapter 2: Neoplasms



F

Chapter 3: Diseases of Blood/Blood-Forming Organs & Disorders Involving Immune Mechanism

Additions

D61.02 Shwachman-Diamond syndrome CC

- Code also, if applicable, associated conditions such as: acute myeloblastic leukemia (C92.0-), exocrine pancreatic insufficiency (K86.81), myelodysplastic syndrome (D46.-)
- Use additional code, if applicable, for genetic susceptibility to other malignant neoplasm (Z15.09)

D89.84 IgG4-related disease

Chapter 3: Diseases of Blood/Blood-Forming Organs & Disorders Involving Immune Mechanism

Additions

- D57.04 Hb-SS disease with dactylitis *MCC*
- D57.214 Sickle-cell/Hb-C disease with dactylitis *MCC*
- D57.414 Sickle-cell thalassemia, unspecified, with dactylitis *MCC*
- D57.434 Sickle-cell thalassemia beta zero with dactylitis *MCC*
- D57.454 Sickle-cell thalassemia beta plus with dactylitis *MCC*
- D57.814 Other sickle-cell disorders with dactylitis *MCC*

FY2024

D57.219 Sickle-cell/Hb-C disease with crisis, unspecified Sickle-cell/Hb-C disease with crisis NOS Sickle-cell/Hb-C disease with (vaso-occlusive) pain NOS

Chapter 4: Endocrine, Nutritional and Metabolic Diseases

Additions

- E20.810 Autosomal dominant hypocalcemia
 - Code also, if applicable, any associated conditions, such as: calculus of kidney (N20.0), chronic kidney disease (N18.-), respiratory distress (J80, R06.-), seizure disorder (G40.-, R56.9)
- E20.811 Secondary hypoparathyroidism in diseases classified elsewhere
- E20.812 Autoimmune hypoparathyroidism
- E20.818 Other specified hypoparathyroidism due to impaired parathyroid hormone secretion
- E20.819 Hypoparathyroidism due to impaired parathyroid hormone secretion, unspecified
- E20.89 Other specified hypoparathyroidism


[Deletion: E20.8 Other hypoparathyroidism]



Chapter 4: Endocrine, Nutritional and Metabolic Diseases

<u>Additions</u>

- E88.811 Insulin resistance syndrome, Type A
- E88.818 Other insulin resistance
- E88.819 Insulin resistance, unspecified
- E88.810 Metabolic syndrome
- E74.05 Lysosome-associated membrane protein 2 [LAMP2] deficiency CC
 - Code also, if applicable, associated manifestations such as: dilated cardiomyopathy (142.0), obstructive hypertrophic cardiomyopathy (142.1)



Chapter 4: Endocrine, Nutritional and Metabolic Diseases

Additions

=

- E75.27 Pelizaeus-Merzbacher disease CC
- E75.28 Canavan disease CC
- E79.81 Aicardi-Goutieres syndrome *CC*
- E79.82 Hereditary xanthinuria *CC*
- E79.89 Other specified disorders of purine and pyrimidine metabolism *CC*

[Deletion: E79.8 Other disorders of purine and pyrimidine metabolism]

[Deletion: E88.81 Metabolic Syndrome]






Chapter 4: Endocrine, Nutritional and Metabolic Diseases

Additions

- E88.43 Disorders of mitochondrial tRNA synthetases CC
- E88.A Wasting disease (syndrome) due to underlying condition
 - Code first the underlying condition.
 - This is no longer coded as part of category R64, Cachexia.



Chapter 6: Diseases of the Nervous System

<u>Additions</u>

Ţ

- G20.A1 Parkinson's disease without dyskinesia, without mention of fluctuations
- G20.A2 Parkinson's disease without dyskinesia, with fluctuations
- G20.B1 Parkinson's disease with dyskinesia, without mention of fluctuations
- G20.B2 Parkinson's disease with dyskinesia, with fluctuations
- G20.C Parkinsonism, unspecified
- [Deletion: G20 Parkinson's disease]
- G37.81 Myelin oligodendrocyte glycoprotein antibody disease *CC*
 - Code also associated manifestations, if known, such as: noninfectious acute disseminated encephalomyelitis (G04.81), neuromyelitis optica (G36.0)
- G37.89 Other specified demyelinating diseases of central nervous system *CC*

[Deletion: G37.8 Other specified demyelinating diseases of central nervous system]

Chapter 6: Diseases of the Nervous System

<u>Additions</u>

G40.C01 Lafora progressive myoclonus epilepsy, not intractable, with status epilepticus *CC* G40.C09 Lafora progressive myoclonus epilepsy, not intractable, without status epilepticus *CC* G40.C11 Lafora progressive myoclonus epilepsy, intractable, with status epilepticus *CC* G40.C19 Lafora progressive myoclonus epilepsy, intractable, without status epilepticus *CC*

• Code also, if applicable, associated conditions such as dementia (F02.8-)



Chapter 6: Diseases of the Nervous System

<u>Additions</u>

G43.E01 Chronic migraine with aura, not intractable, with status migrainosus G43.E09 Chronic migraine with aura, not intractable, without status migrainosus G43.E11 Chronic migraine with aura, intractable, with status migrainosus G43.E19 Chronic migraine with aura, intractable, without status migrainosus


- G93.42 Megaloencephalic leukoencephalopathy with subcortical cysts CC
- G93.43 Leukoencephalopathy with calcifications and cysts CC
- G23.3 Hypomyelination with atrophy of the basal ganglia and cerebellum CC

G31.86 Alexander disease

Chapter 6: Diseases of the Nervous System

<u>Additions</u>

- G11.5 Hypomyelination hypogonadotropic hypogonadism hypodontia *CC*
- G11.6 Leukodystrophy with vanishing white matter disease CC
- G23.3 Hypomyelination with atrophy of the basal ganglia and cerebellum CC
- G31.80 Leukodystrophy, unspecified
- G90.B LMNB1-related autosomal dominant leukodystrophy
- G93.44 Adult-onset leukodystrophy with axonal spheroids CC



Chapter 7: Diseases of the Eye and Adnexa

<u>Additions</u>

- H36.811 Nonproliferative sickle-cell retinopathy, right eye
- H36.812 Nonproliferative sickle-cell retinopathy, left eye
- H36.813 Nonproliferative sickle-cell retinopathy, bilateral
- H36.819 Nonproliferative sickle-cell retinopathy, unspecified eye
- H36.821 Proliferative sickle-cell retinopathy, right eye
- H36.822 Proliferative sickle-cell retinopathy, left eye
- H36.823 Proliferative sickle-cell retinopathy, bilateral

H36.829 Proliferative sickle-cell retinopathy, unspecified eye

• Code first underlying disease, such as: lipid storage disorders (E15.-) or sickle-cell disorders (D57.-)

[Deletion: H36 Retinal disorders in diseases classified elsewhere]



Chapter 7: Diseases of the Eye and Adnexa

Additions

- H57.8A1 Foreign body sensation, right eye
- H57.8A2 Foreign body sensation, left eye
- H57.8A3 Foreign body sensation, bilateral eyes
- H57.8A9 Foreign body sensation, unspecified eye
- H36.89 Other retinal disorders in diseases classified elsewhere



Chapter 7: Diseases of the Eye and Adnexa

<u>Additions</u> H50.621	Inferior oblique muscle entrapment, right eye
H50.622	Inferior oblique muscle entrapment, left eye
H50.629	Inferior oblique muscle entrapment, unspecified eye
H50.631	Inferior rectus muscle entrapment, right eye
H50.632	Inferior rectus muscle entrapment, left eye
H50.639	Inferior rectus muscle entrapment, unspecified eye
H50.641	Lateral rectus muscle entrapment, right eye
H50.642	Lateral rectus muscle entrapment, left eye
H50.649	Lateral rectus muscle entrapment, unspecified eye
H50.651	Medial rectus muscle entrapment, right eye
H50.652	Medial rectus muscle entrapment, left eye

H50.659	Medial rectus muscle entrapment, unspecified eye
H50.661	Superior oblique muscle entrapment, right eye
H50.662	Superior oblique muscle entrapment, left eye
H50.669	Superior oblique muscle entrapment, unspecified eye
H50.671	Superior rectus muscle entrapment, right eye
H50.672	Superior rectus muscle entrapment, left eye
H50.679	Superior rectus muscle entrapment, unspecified eye
H50.681	Extraocular muscle entrapment, unspecified, right eye
H50.682	Extraocular muscle entrapment, unspecified, left eye
H50.689	Extraocular muscle entrapment, unspecified, unspecified eye

Code the muscle entrapment in addition to the orbital fracture

Chapter 9: Diseases of the Circulatory System

Additions

- I1A.0 Resistant hypertension
 - Code first specific type of existing hypertension, if known, such as: essential hypertension (I10) or secondary hypertension (I15.-)
- I20.81 Angina pectoris with coronary microvascular dysfunction
- I20.89 Other forms of angina pectoris

[Deletion: I20.8 Other forms of angina pectoris]

- I21.B Myocardial infarction with coronary microvascular dysfunction *MCC*
- I24.81 Acute coronary microvascular dysfunction *CC*
- I24.89 Other forms of acute ischemic heart disease *CC*
- I25.85 Chronic coronary microvascular dysfunction

[Deletion: I24.8 Other forms of acute ischemic heart disease]

Chapter 9: Diseases of the Circulatory System

<u>Additions</u>

- I47.10 Supraventricular tachycardia, unspecified CC
- I47.11 Inappropriate sinus tachycardia, so stated CC
- I47.19 Other supraventricular tachycardia CC

[Deletion: I47.1 Supraventricular tachycardia]



Chapter 9: Diseases of the Circulatory System

I25.112, Atherosclerosic heart disease of native coronary artery with refractory angina pectoris

Revised to:

I25.112, Atherosclerotic heart disease of native coronary artery with refractory angina pectoris



Chapter 9: Diseases of the Circulatory System

I71.51, Supraceliac aneurysm of the abdominal aorta, ruptured


I71.61, Supraceliac aneurysm of the abdominal aorta, without rupture

Revised to:

I71.51, Supraceliac aneurysm of the thoracoabdominal aorta, ruptured

I71.61, Supraceliac aneurysm of the thoracoabdominal aorta, without rupture





© Health Catalyst. Confidential and Proprietary.

Chapter 9: Diseases of the Circulatory System

I71.52, Paravisceral aneurysm of the abdominal aorta, ruptured

I71.62, Paravisceral aneurysm of the abdominal aorta, without rupture

Revised to:

I71.52, Paravisceral aneurysm of the thoracoabdominal aorta, ruptured

I71.62, Paravisceral aneurysm of the thoracoabdominal aorta, without rupture



© Health Catalyst. Confidential and Proprietary.

Chapter 10: Diseases of the Respiratory System

<u>Additions</u>

- J15.61 Pneumonia due to Acinetobacter baumannii *MCC*
- J15.69 Pneumonia due to other Gram-negative bacteria *MCC*

[Deletion: J15.6 Pneumonia due to other Gram-negative bacteria]

- J44.81 Bronchiolitis obliterans and bronchiolitis obliterans syndrome
- J44.89 Other specified chronic obstructive pulmonary disease
- J4A.0 Restrictive allograft syndrome
- J4A.8 Other chronic lung allograft dysfunction
- J4A.9 Chronic lung allograft dysfunction, unspecified

Chapter 11: Diseases of the Digestive System

Additions

F

- K35.200 Acute appendicitis with generalized peritonitis, without perforation or abscess CC
- K35.201 Acute appendicitis with generalized peritonitis, with perforation, without abscess *CC*
- K35.209 Acute appendicitis with generalized peritonitis, without abscess, unspecified as to perforation CC
- K35.210 Acute appendicitis with generalized peritonitis, without perforation, with abscess MCC
- K35.211 Acute appendicitis with generalized peritonitis, with perforation and abscess MCC
- K35.219 Acute appendicitis with generalized peritonitis, with abscess, unspecified as to perforation *MCC*

[Deletion: K35.20 Acute appendicitis with generalized peritonitis, without abscess and K3521 Acute appendicitis with generalized peritonitis, with abscess]

- K63.8211 Small intestinal bacterial overgrowth, hydrogen-subtype
- K63.8212 Small intestinal bacterial overgrowth, hydrogen sulfide-subtype
- K63.8219 Small intestinal bacterial overgrowth, unspecified
- K63.822 Small intestinal fungal overgrowth
- K63.829 Intestinal methanogen overgrowth, unspecified

HealthCatalyst

© Health Catalyst. Confidential and Proprietary.

Chapter 11: Diseases of the Digestive System

<u>Additions</u>

- K68.2 Retroperitoneal fibrosis *MCC*
 - Code also, if applicable, associated obstruction of ureter (N13.5)
- K68.3 Retroperitoneal hematoma MCC

K90.821 Short bowel syndrome with colon in continuity *CC*K90.822 Short bowel syndrome without colon in continuity *CC*

K90.829 Short bowel syndrome, unspecified CC

K90.83 Intestinal failure CC



© Health Catalyst. Confidential and Proprietary

Chapter 13: Diseases of the Musculoskeletal System and Connective Tissue

Additions

F

- M80.0B1A Age-related osteoporosis with current pathological fracture, right pelvis, initial encounter for fracture
- M80.0B1D Age-related osteoporosis with current pathological fracture, right pelvis, subsequent encounter for fracture with routine healing
- M80.0B1G Age-related osteoporosis with current pathological fracture, right pelvis, subsequent encounter for fracture with delayed healing
- M80.0B1K Age-related osteoporosis with current pathological fracture, right pelvis, subsequent encounter for fracture with nonunion
- M80.0B1P Age-related osteoporosis with current pathological fracture, right pelvis, subsequent encounter for fracture with malunion
- M80.0B1S Age-related osteoporosis with current pathological fracture, right pelvis, sequela
- M80.0B2A Age-related osteoporosis with current pathological fracture, left pelvis, initial encounter for fracture

M80.0B2D Age-related osteoporosis with current pathological fracture, left pelvis, subsequent encounter for fracture with routine healing
 M80.0B2G Age-related osteoporosis with current pathological fracture, left pelvis, subsequent encounter for fracture with delayed healing
 M80.0B2K Age-related osteoporosis with current pathological fracture, left pelvis, subsequent encounter for fracture with nonunion
 M80.0B2P Age-related osteoporosis with current pathological fracture, left pelvis, subsequent encounter for fracture with malunion
 M80.0B2S Age-related osteoporosis with current pathological fracture, left pelvis, subsequent encounter for fracture with malunion



Chapter 13: Diseases of the Musculoskeletal System and Connective Tissue

Additions

- M80.0B9A Age-related osteoporosis with current pathological fracture, unspecified pelvis, initial encounter for fracture
- M80.0B9D Age-related osteoporosis with current pathological fracture, unspecified pelvis, subsequent encounter for fracture with routine healing
- M80.0B9G Age-related osteoporosis with current pathological fracture, unspecified pelvis, subsequent encounter for fracture with delayed healing
- M80.0B9K Age-related osteoporosis with current pathological fracture, unspecified pelvis, subsequent encounter for fracture with nonunion
- M80.0B9P Age-related osteoporosis with current pathological fracture, unspecified pelvis, subsequent encounter for fracture with malunion
- M80.0B9S Age-related osteoporosis with current pathological fracture, unspecified pelvis, sequela
- M80.8B1A Other osteoporosis with current pathological fracture, right pelvis, initial encounter for fracture
- M80.8B1D Other osteoporosis with current pathological fracture, right pelvis, subsequent encounter for fracture with routine healing
- M80.8B1G Other osteoporosis with current pathological fracture, right pelvis, subsequent encounter for fracture with delayed healing
- M80.8B1K Other osteoporosis with current pathological fracture, right pelvis, subsequent encounter for fracture with nonunion
- M80.8B1P Other osteoporosis with current pathological fracture, right pelvis, subsequent encounter for fracture with malunion
- M80.8B1S Other osteoporosis with current pathological fracture, right pelvis, sequela



Chapter 13: Diseases of the Musculoskeletal System and Connective Tissue

Additions

- M80.8B2A Other osteoporosis with current pathological fracture, left pelvis, initial encounter for fracture
- M80.8B2D Other osteoporosis with current pathological fracture, left pelvis, subsequent encounter for fracture with routine healing
- M80.8B2G Other osteoporosis with current pathological fracture, left pelvis, subsequent encounter for fracture with delayed healing
- M80.8B2K Other osteoporosis with current pathological fracture, left pelvis, subsequent encounter for fracture with nonunion
- M80.8B2P Other osteoporosis with current pathological fracture, left pelvis, subsequent encounter for fracture with malunion
- M80.8B2S Other osteoporosis with current pathological fracture, left pelvis, sequela
- M80.8B9A Other osteoporosis with current pathological fracture, unspecified pelvis, initial encounter for fracture
- M80.8B9D Other osteoporosis with current pathological fracture, unspecified pelvis, subsequent encounter for fracture with routine healing
- M80.8B9G Other osteoporosis with current pathological fracture, unspecified pelvis, subsequent encounter for fracture with delayed healing
- M80.8B9K Other osteoporosis with current pathological fracture, unspecified pelvis, subsequent encounter for fracture with nonunion
- M80.8B9P Other osteoporosis with current pathological fracture, unspecified pelvis, subsequent encounter for fracture with malunion
- M80.8B9S Other osteoporosis with current pathological fracture, unspecified pelvis, sequela



Chapter 14: Diseases of Genitourinary System

<u>Additions</u>

- N02.B1 Recurrent and persistent immunoglobulin A nephropathy with glomerular lesion *CC*
- N02.B2 Recurrent and persistent immunoglobulin A nephropathy with focal and segmental glomerular lesion *CC*
- N02.B3 Recurrent and persistent immunoglobulin A nephropathy with diffuse membranoproliferative glomerulonephritis *CC*
- N02.B4 Recurrent and persistent immunoglobulin A nephropathy with diffuse membranous glomerulonephritis *CC*
- N02.B5 Recurrent and persistent immunoglobulin A nephropathy with diffuse mesangial proliferative glomerulonephritis *CC*
- N02.B6 Recurrent and persistent immunoglobulin A nephropathy with diffuse mesangiocapillary glomerulonephritis *CC*
- N02.B9 Other recurrent and persistent immunoglobulin A nephropathy CC



Chapter 14: Diseases of Genitourinary System

<u>Additions</u>

=

N04.20 Nephrotic syndrome with diffuse membranous glomerulonephritis, unspecified CC

- N04.21 Primary membranous nephropathy with nephrotic syndrome CC
- N04.22 Secondary membranous nephropathy with nephrotic syndrome *CC*
 - Code first, if applicable, other disease or disorder or poisoning causing membranous nephropathy
 - Use additional code, if applicable, for adverse effect of drug causing membranous nephropathy

N04.29 Other nephrotic syndrome with diffuse membranous glomerulonephritis CC

[Deletion: N04.2 Nephrotic syndrome with diffuse membranous glomerulonephritis]



Chapter 14: Diseases of Genitourinary System

<u>Additions</u>

- N06.20 Isolated proteinuria with diffuse membranous glomerulonephritis, unspecified CC
- N06.21 Primary membranous nephropathy with isolated proteinuria CC
- N06.22 Secondary membranous nephropathy with isolated proteinuria CC
 - Code first, if applicable, other disease or disorder or poisoning causing membranous nephropathy
 - Use additional code, if applicable, for adverse effect of drug causing membranous nephropathy

N06.29 Other isolated proteinuria with diffuse membranous glomerulonephritis CC

[Deletion: N06.2 Isolated proteinuria with diffuse membranous glomerulonephritis]



© Health Catalyst. Confidential and Proprietary.

Chapter 14: Diseases of Genitourinary System

N35.812, Other **urethral bulbous** stricture, male

Revised to:

N35.812, Other bulbous urethral stricture, male



© Health Catalyst. Confidential and Proprietary.


Chapter 15: Pregnancy, Childbirth and the Puerperium

<u>Additions</u>

O26.641 Intrahepatic cholestasis of pregnancy, first trimester CC
O26.642 Intrahepatic cholestasis of pregnancy, second trimester CC
O26.643 Intrahepatic cholestasis of pregnancy, third trimester CC
O26.649 Intrahepatic cholestasis of pregnancy, unspecified trimester

O90.41 Hepatorenal syndrome following labor and delivery *MCC*O90.49 Other postpartum acute kidney failure *MCC*

[Deletion: O90.4 Postpartum acute kidney failure]



Chapter 16: Certain Conditions Originating in the Perinatal Period

P19.9, Metabolic acidemia, unspecified

Revised to:

P19.9, Metabolic acidemia in newborn, unspecified



© Health Catalyst. Confidential and Proprietary.

Chapter 17: Congenital Malformations, Deformations, and Chromosomal Abnormalities

<u>Additions</u>

Q44.70 Other congenital malformation of liver, unspecified CC

- Q44.71 Alagille syndrome *CC*
- Q44.79 Other congenital malformations of liver *CC*

[Deletion: Q44.7 Other congenital malformations of liver]



Chapter 17: Congenital Malformations, Deformations, and Chromosomal Abnormalities

<u>Additions</u>

=

- Q75.001 Craniosynostosis unspecified, unilateral
- Q75.002 Craniosynostosis unspecified, bilateral
- Q75.009 Craniosynostosis unspecified
- Q75.01 Sagittal craniosynostosis
- Q75.021 Coronal craniosynostosis unilateral
- Q75.022 Coronal craniosynostosis bilateral
- Q75.029 Coronal craniosynostosis unspecified
- Q75.03 Metopic craniosynostosis

[Deletion: Q75.0 Craniosynostosis]

Chapter 17: Congenital Malformations, Deformations, and Chromosomal Abnormalities

<u>Additions</u>

F

- Q75.041 Lambdoid craniosynostosis, unilateral
- Q75.042 Lambdoid craniosynostosis, bilateral
- Q75.049 Lambdoid craniosynostosis, unspecified
- Q75.058 Other multi-suture craniosynostosis
- Q75.08 Other single-suture craniosynostosis
- Q75.051 Cloverleaf skull
- Q75.052 Pansynostosis
- Q75.058 Other multi-suture craniosynostosis
- Q75.08 Other single-suture craniosynostosis



Chapter 17: Congenital Malformations, Deformations, and Chromosomal Abnormalities

<u>Additions</u>

- Q87.83 Bardet-Biedl syndrome CC
- Q87.84 Laurence-Moon syndrome CC

Q87.85 MED13L syndrome **CC**

• Code also, if applicable, any associated manifestations such as: autism spectrum disorder (F84.0-), congenital malformations of cardiac septa (Q21-), epilepsy and recurrent seizures (G40.-), intellectual disability (F70-F79)

Q93.52 Phelan-McDermid syndrome CC

• Use additional code(s) to identify any associated conditions, such as: autism spectrum disorder (F84.0), degree of intellectual disabilities (F70-F79), epilepsy and recurrent seizures (G40.-), lyphedema (I89.0)

ICD-10-CM Code Additions, Deletions, and Revisions Chapter 17: Congenital Malformations, Deformations, and Chromosomal Abnormalities

Q85.81, PTEN tumor syndrome

Revised to:

Q85.81, PTEN hamartoma tumor syndrome

Q87.40, Marfan's syndrome, unspecified *Revised to:*

Q87.40, Marfan syndrome, unspecified

Q87.410, Marfan's syndrome with aortic dilation *Revised to:*

Q87.410, Marfan syndrome with aortic dilation

Chapter 17: Congenital Malformations, Deformations, and Chromosomal Abnormalities

Q87.418, Marfan's syndrome with other cardiovascular manifestations *Revised to:*

Q87.418, Marfan syndrome with other cardiovascular manifestations

Q87.42, Marfan's syndrome with ocular manifestations *Revised to:*

Q87.42, Marfan syndrome with ocular manifestations

Q87.43, Marfan's syndrome with skeletal manifestation *Revised to:*

Q87.43, Marfan syndrome with skeletal manifestation

Chapter 18: Symptoms, Signs, and Abnormal Clinical and Laboratory Findings, Not Elsewhere Classified

<u>Additions</u>

- R09.A0 Foreign body sensation, unspecified
- R09.A1 Foreign body sensation, nose
- R09.A2 Foreign body sensation, throat
- R09.A9 Foreign body sensation, other site

R40.2A Nontraumatic coma due to underlying condition MCC

• Code first underlying condition



© Health Catalyst. Confidential and Proprietary

Chapter 18: Symptoms, Signs, and Abnormal Clinical and Laboratory Findings, Not Elsewhere Classified

Additions

- R92.30 Dense breasts, unspecified
- R92.311 Mammographic fatty tissue density, right breast
- R92.312 Mammographic fatty tissue density, left breast
- R92.313 Mammographic fatty tissue density, bilateral breasts
- R92.321 Mammographic fibroglandular density, right breast
- R92.322 Mammographic fibroglandular density, left breast
- R92.323 Mammographic fibroglandular density, bilateral breasts
- R92.331 Mammographic heterogeneous density, right breast
- R92.332 Mammographic heterogeneous density, left breast
- R92.333 Mammographic heterogeneous density, bilateral breasts
- R92.341 Mammographic extreme density, right breast
- R92.342 Mammographic extreme density, left breast
- R92.343 Mammographic extreme density, bilateral breasts

Chapter 19: Injury, Poisoning, and Certain Other Consequences of External Causes

Additions

=

- T56.821A Toxic effect of gadolinium, accidental (unintentional), initial encounter
- T56.821D Toxic effect of gadolinium, accidental (unintentional), subsequent encounter
- T56.821S Toxic effect of gadolinium, accidental (unintentional), sequela
- T56.822A Toxic effect of gadolinium, intentional self-harm, initial encounter
- T56.822D Toxic effect of gadolinium, intentional self-harm, subsequent encounter
- T56.822S Toxic effect of gadolinium, intentional self-harm, sequela
- T56.823A Toxic effect of gadolinium, assault, initial encounter
- T56.823D Toxic effect of gadolinium, assault, subsequent encounter
- T56.823S Toxic effect of gadolinium, assault, sequela
- T56.824A Toxic effect of gadolinium, undetermined, initial encounter
- T56.824D Toxic effect of gadolinium, undetermined, subsequent encounter
- T56.824S Toxic effect of gadolinium, undetermined, sequela

Chapter 20: External Causes of Morbidity

Additions

- W44.8XXA Other foreign body entering into or through a natural orifice, initial encounter
- W44.8XXD Other foreign body entering into or through a natural orifice, subsequent encounter
- W44.8XXS Other foreign body entering into or through a natural orifice, sequela
- W44.9XXA Unspecified foreign body entering into or through a natural orifice, initial encounter
- W44.9XXD Unspecified foreign body entering into or through a natural orifice, subsequent encounter
- W44.9XXS Unspecified foreign body entering into or through a natural orifice, sequela
- W44.A0XA Battery unspecified, entering into or through a natural orifice, initial encounter
- W44.A0XD Battery unspecified, entering into or through a natural orifice, subsequent encounter
- W44.A0XS Battery unspecified, entering into or through a natural orifice, sequela
- W44.A1XA Button battery entering into or through a natural orifice, initial encounter
- W44.A1XD Button battery entering into or through a natural orifice, subsequent encounter
- W44.A1XS Button battery entering into or through a natural orifice, sequela




Chapter 20: External Causes of Morbidity

Additions

- W44.A9XA Other batteries entering into or through a natural orifice, initial encounter
- W44.A9XD Other batteries entering into or through a natural orifice, subsequent encounter
- W44.A9XS Other batteries entering into or through a natural orifice, sequela
- W44.B0XA Plastic object unspecified, entering into or through a natural orifice, initial encounter
- W44.B0XD Plastic object unspecified, entering into or through a natural orifice, subsequent encounter
- W44.B0XS Plastic object unspecified, entering into or through a natural orifice, sequela
- W44.B1XA Plastic bead entering into or through a natural orifice, initial encounter
- W44.B1XD Plastic bead entering into or through a natural orifice, subsequent encounter
- W44.B1XS Plastic bead entering into or through a natural orifice, sequela
- W44.B2XA Plastic coin entering into or through a natural orifice, initial encounter
- W44.B2XD Plastic coin entering into or through a natural orifice, subsequent encounter
- W44.B2XS Plastic coin entering into or through a natural orifice, sequela




© Health Catalyst. Confidential and Proprietary



Chapter 20: External Causes of Morbidity

Additions


W44.B3XA Plastic toy and toy part entering into or through a natural orifice, initial encounter W44.B3XD Plastic toy and toy part entering into or through a natural orifice, subsequent encounter W44.B3XS Plastic toy and toy part entering into or through a natural orifice, sequela W44.B4XA Plastic jewelry entering into or through a natural orifice, initial encounter W44.B4XD Plastic jewelry entering into or through a natural orifice, subsequent encounter W44.B4XS Plastic jewelry entering into or through a natural orifice, sequela W44.B5XA Plastic bottle entering into or through a natural orifice, initial encounter W44.B5XD Plastic bottle entering into or through a natural orifice, subsequent encounter W44.B5XS Plastic bottle entering into or through a natural orifice, sequela W44.B9XA Other plastic object entering into or through a natural orifice, initial encounter W44.B9XD Other plastic object entering into or through a natural orifice, subsequent encounter W44.B9XS Other plastic object entering into or through a natural orifice, sequela



Chapter 20: External Causes of Morbidity

Additions


W44.C0XA Glass unspecified, entering into or through a natural orifice, initial encounter W44.C0XD Glass unspecified, entering into or through a natural orifice, subsequent encounter W44.COXS Glass unspecified, entering into or through a natural orifice, sequela W44.C1XA Sharp glass entering into or through a natural orifice, initial encounter W44.C1XD Sharp glass entering into or through a natural orifice, subsequent encounter W44.C1XS Sharp glass entering into or through a natural orifice, sequela W44.C2XA Intact glass entering into or through a natural orifice, initial encounter W44.C2XD Intact glass entering into or through a natural orifice, subsequent encounter W44.C2XS Intact glass entering into or through a natural orifice, sequela W44.D0XA Magnetic metal object unspecified, entering into or through a natural orifice, initial encounter W44.D0XD Magnetic metal object unspecified, entering into or through a natural orifice, subsequent encounter W44.D0XS Magnetic metal object unspecified, entering into or through a natural orifice, sequela



Chapter 20: External Causes of Morbidity

Additions

W44.D1XA Magnetic metal bead entering into or through a natural orifice, initial encounter W44.D1XD Magnetic metal bead entering into or through a natural orifice, subsequent encounter W44.D1XS Magnetic metal bead entering into or through a natural orifice, sequela W44.D2XA Magnetic metal coin entering into or through a natural orifice, initial encounter W44.D2XD Magnetic metal coin entering into or through a natural orifice, subsequent encounter W44.D2XS Magnetic metal coin entering into or through a natural orifice, sequela W44.D3XA Magnetic metal toy entering into or through a natural orifice, initial encounter W44.D3XD Magnetic metal toy entering into or through a natural orifice, subsequent encounter W44.D3XS Magnetic metal toy entering into or through a natural orifice, sequela W44.D4XA Magnetic metal jewelry entering into or through a natural orifice, initial encounter W44.D4XD Magnetic metal jewelry entering into or through a natural orifice, subsequent encounter W44.D4XS Magnetic metal jewelry entering into or through a natural orifice, sequela



Chapter 20: External Causes of Morbidity

Additions

W44.D9XA Other magnetic metal objects entering into or through a natural orifice, initial encounter W44.D9XD Other magnetic metal objects entering into or through a natural orifice, subsequent encounter W44.D9XS Other magnetic metal objects entering into or through a natural orifice, sequela W44.E0XA Non-magnetic metal object unspecified, entering into or through a natural orifice, initial encounter W44.E0XD Non-magnetic metal object unspecified, entering into or through a natural orifice, subsequent encounter W44.E0XS Non-magnetic metal object unspecified, entering into or through a natural orifice, sequela W44.E1XA Non-magnetic metal bead entering into or through a natural orifice, initial encounter W44.E1XD Non-magnetic metal bead entering into or through a natural orifice, subsequent encounter W44.E1XS Non-magnetic metal bead entering into or through a natural orifice, sequela W44.E2XA Non-magnetic metal coin entering into or through a natural orifice, initial encounter W44.E2XD Non-magnetic metal coin entering into or through a natural orifice, subsequent encounter W44.E2XS Non-magnetic metal coin entering into or through a natural orifice, sequela



Chapter 20: External Causes of Morbidity

Additions


W44.E3XA Non-magnetic metal toy entering into or through a natural orifice, initial encounter W44.E3XD Non-magnetic metal toy entering into or through a natural orifice, subsequent encounter W44.E3XS Non-magnetic metal toy entering into or through a natural orifice, sequela W44.E4XA Non-magnetic metal jewelry entering into or through a natural orifice, initial encounter W44.E4XD Non-magnetic metal jewelry entering into or through a natural orifice, subsequent encounter W44.E4XS Non-magnetic metal jewelry entering into or through a natural orifice, sequela W44.E9XA Other non-magnetic metal objects entering into or through a natural orifice, initial encounter W44.E9XD Other non-magnetic metal objects entering into or through a natural orifice, subsequent encounter W44.E9XS Other non-magnetic metal objects entering into or through a natural orifice, sequela W44.F0XA Objects of natural or organic material unspecified, entering into or through a natural orifice, initial encounter W44.F0XD Objects of natural or organic material unspecified, entering into or through a natural orifice, subsequent encounter W44.F0XS Objects of natural or organic material unspecified, entering into or through a natural orifice, sequela



Chapter 20: External Causes of Morbidity

Additions

W44.F1XA Bezoar entering into or through a natural orifice, initial encounter W44.F1XD Bezoar entering into or through a natural orifice, subsequent encounter W44.F1XS Bezoar entering into or through a natural orifice, sequela W44.F2XA Rubber band entering into or through a natural orifice, initial encounter W44.F2XD Rubber band entering into or through a natural orifice, subsequent encounter W44.F2XS Rubber band entering into or through a natural orifice, sequela W44.F3XA Food entering into or through a natural orifice, initial encounter W44.F3XD Food entering into or through a natural orifice, subsequent encounter W44.F3XS Food entering into or through a natural orifice, sequela W44.F4XA Insect entering into or through a natural orifice, initial encounter W44.F4XD Insect entering into or through a natural orifice, subsequent encounter W44.F4XS Insect entering into or through a natural orifice, sequela



Chapter 20: External Causes of Morbidity

Additions

- W44.F9XD Other object of natural or organic material, entering into or through a natural orifice, subsequent encounter
- W44.F9XS Other object of natural or organic material, entering into or through a natural orifice, sequela
- W44.G0XA Other non-organic objects unspecified, entering into or through a natural orifice, initial encounter
- W44.G0XD Other non-organic objects unspecified, entering into or through a natural orifice, subsequent encounter
- W44.G0XS Other non-organic objects unspecified, entering into or through a natural orifice, sequela
- W44.G1XA Audio device entering into or through a natural orifice, initial encounter
- W44.G1XD Audio device entering into or through a natural orifice, subsequent encounter
- W44.G1XS Audio device entering into or through a natural orifice, sequela
- W44.G2XA Combination metal and plastic toy and toy part entering into or through natural orifice, initial encounter
 W44.G2XD Combination metal and plastic toy and toy part entering into or through natural orifice, subsequent encounter
 W44.G2XS Combination metal and plastic toy and toy part entering into or through natural orifice, sequela
- W44.G3XA Combination metal and plastic jewelry entering into or through a natural orifice, initial encounter

Chapter 20: External Causes of Morbidity

Additions

- W44.G3XD Combination metal and plastic jewelry entering into or through a natural orifice, subsequent encounter
- W44.G3XS Combination metal and plastic jewelry entering into or through a natural orifice, sequela
- W44.G9XA Other non-organic objects entering into or through a natural orifice, initial encounter
- W44.G9XD Other non-organic objects entering into or through a natural orifice, subsequent encounter
- W44.G9XS Other non-organic objects entering into or through a natural orifice, sequela
- W44.H0XA Other sharp object unspecified, entering into or through a natural orifice, initial encounter
- W44.H0XD Other sharp object unspecified, entering into or through a natural orifice, subsequent encounter
- W44.H0XS Other sharp object unspecified, entering into or through a natural orifice, sequela
- W44.H1XA Needle entering into or through a natural orifice, initial encounter
- W44.H1XD Needle entering into or through a natural orifice, subsequent encounter
- W44.H1XS Needle entering into or through a natural orifice, sequela
- W44.H2XA Knife, sword or dagger entering into or through a natural orifice, initial encounter
- W44.H2XD Knife, sword or dagger entering into or through a natural orifice, subsequent encounter
- W44.H2XS Knife, sword or dagger entering into or through a natural orifice, sequela

Chapter 21: Factors Influencing Health Status and Contact with Health Services

Additions

=


- Z16.13 Resistance to carbapenem CC
- Z22.340 Carrier of carbapenem-resistant Acinetobacter baumannii
- Z22.341 Carrier of carbapenem-sensitive Acinetobacter baumannii
- Z22.349 Carrier of Acinetobacter baumannii, unspecified
- Z22.350 Carrier of carbapenem-resistant Enterobacterales
- Z22.358 Carrier of other Enterobacterales
- Z22.359 Carrier of Enterobacterales, unspecified
- Z29.81 Encounter for HIV pre-exposure prophylaxis
 - Code also, if applicable, risk factors for HIV, such as: contact with and (suspected) exposure to human immunodeficiency virus [HIV] (Z20.6) and high risk sexual behavior (Z72.5-)
- Z29.89 Encounter for other specified prophylactic measures

[Deletion: Z29.8 Encounter for other specified prophylactic measures]

Chapter 21: Factors Influencing Health Status and Contact with Health Services

<u>Additions</u>

- Z02.84 Encounter for child welfare exam
- Z62.23 Child in custody of non-parental relative
- Z62.24 Child in custody of non-relative guardian
- Z62.823 Parent-step child conflict
- Z62.831 Non-parental relative-child conflict
- Z62.832 Non-relative guardian-child conflict
- Z62.833 Group home staff-child conflict
- Z62.892 Runaway [from current living environment]



Chapter 21: Factors Influencing Health Status and Contact with Health Services

<u>Additions</u>

- Z05.81 Observation and evaluation of newborn for suspected condition related to home physiologic monitoring device ruled out
- Z05.89 Observation and evaluation of newborn for other specified suspected condition ruled out

[Deletion: Z05.8 Observation and evaluation of newborn for other specified suspected condition ruled out]

Z91.85 Personal history of military service

• Excludes personal history of military deployment (Z91.82)



Chapter 21: Factors Influencing Health Status and Contact with Health Services

Additions

- *Z83.710 Family history of adenomatous and serrated polyps*
- Z83.711 Family history of hyperplastic colon polyps
- Z83.718 Other family history of colon polyps
- Z83.719 Family history of colon polyps, unspecified

[Deletion: Z83.71 Family history of colonic polyps]

- *Z91.A41 Caregiver's other noncompliance with patient's medication regimen due to financial hardship*
- *Z91.A48 Caregiver's other noncompliance with patient's medication regimen for other reason*
- *Z91.A51 Caregiver's noncompliance with patient's renal dialysis due to financial hardship*
- *Z91.A58* Caregiver's noncompliance with patient's renal dialysis for other reason
- *Z91.A91 Caregiver's noncompliance with patient's other medical treatment and regimen due to financial hardship*
- *Z91.A98 Caregiver's noncompliance with patient's other medical treatment and regimen for other reason*

[Deletion: Z91.A4 Caregiver's other noncompliance with patient's medication regimen, Z91A5 Caregiver's noncompliance with patient's renal dialysis, and Z91A9 Caregiver's noncompliance with patient's other medical treatment and regimen]

HealthCatalyst

© Health Catalyst. Confidential and Proprietary.



© Health Catalyst. Confidential and Proprietary

Guideline I.C.1.d.5 (b)- Infectious Diseases

(b) Sepsis due to a postprocedural infection

For sepsis following a postprocedural wound (surgical site) infection, a code from T81.41 to T81.43, Infection following a procedure, or a code from O86.00 to O86.03, Infection of obstetric surgical wound, that identifies the site of the infection should be sequenced first, if known. Assign an additional code for sepsis following a procedure (T81.44) or sepsis following an obstetrical procedure (O86.04). Use an additional code to identify the infectious agent. If the patient has severe sepsis, the appropriate code from subcategory R65.2 should also be assigned with the additional code(s) for any acute organ dysfunction.

F

Guideline I.C.1.g.1 (f)- Infectious Disease

(f) Screening for COVID-19

For screening for COVID-19, including preoperative testing, assign code Z11.52, Encounter for screening for COVID-19.



Ţ

Guideline I.C.2.t- Neoplasms

Ţ

t. Secondary malignant neoplasm of lymphoid tissue

When a malignant neoplasm of lymphoid tissue metastasizes beyond the lymph nodes, a code from categories C81-C85 with a final character "9" should be assigned identifying "extranodal and solid organ sites" rather than a code for the secondary neoplasm of the affected solid organ. For example, for metastasis of **diffuse large** B-cell lymphoma to the lung, brain and left adrenal gland, assign code C83.39, Diffuse large B-cell lymphoma, extranodal and solid organ sites.

Guideline I.C.9.a.12- New Guideline Regarding Resistant Hypertension

12) Hypertension, Resistant

Resistant hypertension refers to blood pressure of a patient with hypertension that remains above goal in spite of the use of antihypertensive medications. Assign code I1A.0, Resistant hypertension, as an additional code when apparent treatment resistant hypertension, treatment resistant hypertension, or true resistant hypertension is documented by the provider. A code for the specific type of existing hypertension is sequenced first, if known.



Guideline I.C.9.e.6- New Guideline Regarding Coronary Microvascular Dysfunction

6) Myocardial Infarction with Coronary Microvascular Dysfunction

Coronary microvascular dysfunction (CMD) is a condition that impacts the microvasculature by restricting microvascular flow and increasing microvascular resistance. Code I21.B, Myocardial infarction with coronary microvascular dysfunction, is assigned for myocardial infarction with coronary microvascular disease, myocardial infarction with coronary microvascular dysfunction, and myocardial infarction with non-obstructive coronary arteries (MINOCA) with microvascular disease.

HealthCatalyst

=

Guideline I.C.18.e (1)- Symptoms

e. Coma

F

Code R40.20, Unspecified coma, should be assigned <u>when the underlying</u> <u>cause of the coma is not known, or the cause is a traumatic brain injury and</u> <u>the coma scale is not documented in the medical record.</u>

Do not report codes for unspecified coma, individual or total Glasgow coma scale scores for a patient with a medically induced coma or a sedated patient.

1) Coma Scale

The coma scale codes (R40.21- to R40.24-) can be used in conjunction with traumatic brain injury codes. These codes **cannot be used with code R40.2A**, **Nontraumatic coma due to underlying condition**. They are primarily for use by trauma registries, but they may be used in any setting where this information is collected. The coma scale codes should be sequenced after the diagnosis code(s).

HealthCatalyst

Guideline I.C.18.i- Symptoms

F

i. NIHSS Stroke Scale

The NIH stroke scale (NIHSS) codes (R29.7--) can be used in conjunction with acute stroke codes (I60-I63) to identify the patient's neurological status and the severity of the stroke. The stroke scale codes should be sequenced after the acute stroke diagnosis code(s).

Guideline I.C.21.c.8- Z Codes

Ţ

Codes Z08, Encounter for follow-up examination after completed treatment for malignant neoplasm, and Z09, Encounter for follow up examination after completed treatment for conditions other than malignant neoplasm, may be assigned following any type of completed treatment modality (including both medical and surgical treatments).

Section III- Reporting Additional Diagnoses

Section III. Reporting Additional Diagnoses GENERAL RULES FOR OTHER (ADDITIONAL) DIAGNOSES

For reporting purposes, the definition for "other diagnoses" is interpreted as additional **clinically** significant conditions that affect patient care in terms of requiring:

clinical evaluation; or therapeutic treatment; or diagnostic procedures; or extended length of hospital stay; or increased nursing care and/or monitoring.

HealthCatalyst

Ţ



© Health Catalyst. Confidential and Proprietary

MDC 02 (Diseases and Disorders of the Eye): Retinal Artery Occlusion

- Reassign ICD–10–CM diagnosis codes H34.10, H34.11, H34.12, H34.13, H34.231, H34.232, H34.233, and H34.239 from MS–DRG 123 to MS–DRGs 124 and 125
- Designate the 10 ICD–10–PCS procedure codes describing the administration of a thrombolytic agent as "non-O.R. procedures" that affect the MS–DRG
- Change the titles of MS–DRGs 124 and 125 from "Other Disorders of the Eye, with and without MCC, respectively" to "Other Disorders of the Eye with MCC or Thrombolytic Agent, and without MCC"

MDC 04 (Diseases and Disorders of the Respiratory System)

 Create new MS–DRG 173 (Ultrasound Accelerated and Other Thrombolysis with Principal Diagnosis Pulmonary Embolism)

MDC 05 (Diseases and Disorders of the Circulatory System)

- Create a new MS–DRG 212 (Concomitant Aortic and Mitral Valve Procedures)
- Reassign ICD–10–PCS code 02HA0RZ (Insertion of short-term external heart assist system into heart, open approach) from MDC 05 in MS–DRG 215 to Pre-MDC MS–DRGs 001 and 002 when reported as a standalone procedure
- Create new MS–DRG 278 (Ultrasound Accelerated and Other Thrombolysis of Peripheral Vascular Structures with MCC) and new MS–DRG 279 (Ultrasound Accelerated and Other Thrombolysis of Peripheral Vascular Structures without MCC)
- Create new MS–DRG 323 (Coronary Intravascular Lithotripsy with Intraluminal Device with MCC), new MS–DRG 324 (Coronary Intravascular Lithotripsy with Intraluminal Device without MCC) and new MS–DRG 325 (Coronary Intravascular Lithotripsy without Intraluminal Device)



MDC 05 (Diseases and Disorders of the Circulatory System)

- Delete MS–DRGs 246, 247, 248, and 249
- Create new MS–DRG 321 (Percutaneous Cardiovascular Procedures with Intraluminal Device with MCC or 4+ Arteries/Intraluminal Devices) and new MS–DRG 322 (Percutaneous Cardiovascular Procedures with Intraluminal Device without MCC)
- Reassign the procedure codes from current MS–DRGs 246, 247, 248, and 249 to the new MS–DRGs 321 and 322.
- Revise the titles of MS–DRGs 250 and 251 from "Percutaneous Cardiovascular Procedures without Coronary Artery Stent with MCC, and without MCC, respectively" to "Percutaneous Cardiovascular Procedures without Intraluminal Device with MCC, and without MCC

HealthCatalyst

MDC 05 (Diseases and Disorders of the Circulatory System)

- Delete MS–DRGs 222, 223, 224, 225, 226, and 227
- Create new MS–DRG 275 (Cardiac Defibrillator Implant with Cardiac Catheterization and MCC), new MS– DRG 276 (Cardiac Defibrillator Implant with MCC), and new MS–DRG 277 (Cardiac Defibrillator Implant without MCC)
- Designate the procedure codes describing cardiac catheterization as non-O.R. procedures affecting the MS– DRG.
- Designate ICD-10-PCS procedure codes 0T768DZ, 0T778DZ, and 0T788DZ reported with a principal diagnosis of I10.0 from various MS-DRGs to MS-DRG 264.
- Designate the 28 ICD-10-PCS procedure codes describing the open excision of muscle with a principal diagnosis of gangrene, not elsewhere classified (diagnosis code I96) to MS–DRG 264.



MDC 06 (Diseases and Disorders of the Digestive System): Appendicitis

- Delete MS–DRGs 338, 339, 340, 341, 342, and 343
- Create MS–DRGs 397, 398, and 399 (Appendix Procedures with MCC, with CC, and without CC/MCC)

MDC 09- Diseases and Disorders of the Skin, Subcutaneous Tissue and Breast

 Designate ICD-10-PCS procedure code ONROOJZ, Replacement of skull with synthetic substitute, open approach, to MDC 09. Cases reporting procedure code ONROOJZ with a principal diagnosis in MDC 09 (such as encounter for other plastic and reconstructive surgery following medical procedure or healed injury) would group to MS-DRGs 579, 580, and 581 (Other Skin, Subcutaneous Tissue and Breast Procedures with MCC, with CC, and without MCC/CC).


MDC 11- Diseases and Disorders of the Kidney and Urinary Tract

 Designate ICD-10-PCS procedure code 0DTN4ZZ, Resection of sigmoid colon, percutaneous endoscopic approach, with a principal diagnosis of vesicointestinal fistula (diagnosis code N32.1), to MS-DRGs 673, 674, and 675 (Other Kidney and Urinary Tract Procedures with MCC, with CC, and without MCC/CC).

MDC 16-Diseases and Disorders of Blood, Blood Forming Organs and Immunologic Disorders

- Redesignate the nine procedure codes that describe the occlusion of the splenic artery from various MDCs to MDC 16 (Diseases and Disorders of Blood, Blood Forming Organs and Immunologic Disorders) in MS–DRGs 799, 800, and 801 (Splenectomy with MCC, CC, and without MCC/CC)
- Revise the titles of MDC 16 MS–DRGs 799, 800, and 801 from "Splenectomy with MCC, with CC, and without CC/MCC, respectively" to "Splenic Procedures with MCC, with CC, and without CC/MCC





Hospital Inpatient Prospective Payment System (IPPS) Final Rule. Federal Register. <u>https://www.federalregister.gov/documents/2023/08/28/2023-16252/medicare-program-hospital-inpatient-prospective-payment-systems-for-acute-care-hospitals-and-the</u>

FY 2024 Code Updates: CM & PCS. Libman Education. <u>https://libmaneducation.com/</u>

Hospital-Acquired Conditions (HAC) Coding. CMS. <u>https://www.cms.gov/medicare/payment/fee-for-</u> <u>service-providers/hospital-aquired-conditions-hac/coding</u>

FY 2024 IPPS Final Rule Home Page. CMS. <u>https://www.cms.gov/medicare/payment/prospective-payment-</u> systems/acute-inpatient-pps/fy-2024-ipps-final-rule-home-page





Questions?

Q&A Document can be found on Healthcatalyst.com under Resources/Webinars





© Health Catalyst. Confidential and Proprietary.